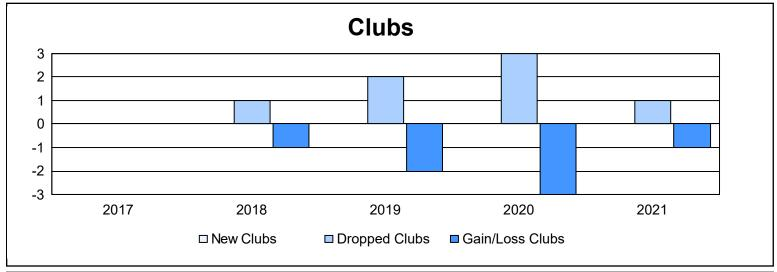
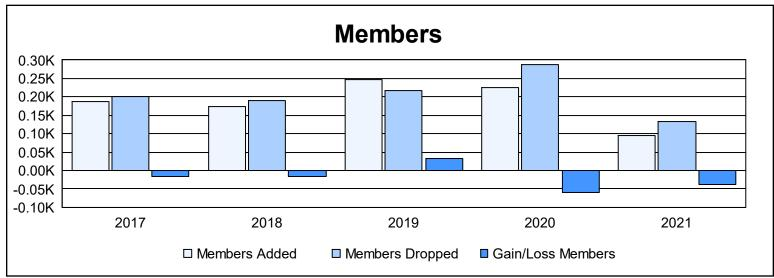
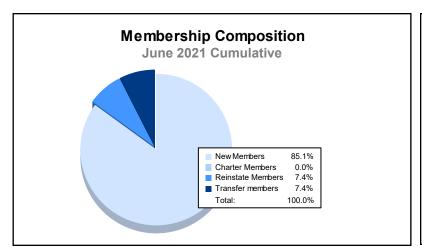
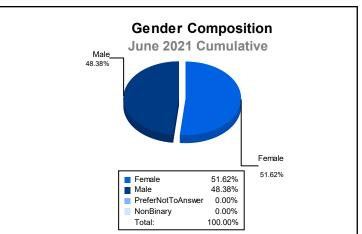
District 20 R2 As of June 2021 Cumulative

Year	New Clubs	Dropped Clubs	Gain/ Loss Clubs	New Members	Charter Members	Reinstate Members	Transfer Members	Total Member Added	Total Members Dropped	Gain/ Loss Members
2016-2017	0	0	0	180	4	2	0	186	202	-16
2017-2018	0	1	-1	163	4	5	3	175	191	-16
2018-2019	0	2	-2	209	16	3	20	248	216	32
2019-2020	0	3	-3	207	3	13	3	226	287	-61
2020-2021	0	1	-1	80	0	7	7	94	132	-38
Average	0	1	-1	168	5	6	7	186	206	-20









MBR0065 Page 2 of 2 5/10/2022 2:54:38AM